

PRECISION PROPERTY **MEASUREMENTS**

3626 E. PACIFIC COAST HIGHWAY | 2ND FLOOR LONG BEACH CA | 90804 T 562.621.9100 F 888.698.2966 WWW.PPMCO.NET



PREPARED FOR

CLIENT NAME

INTERIOR ELEVATIONS

PROJECT NAME

COUNTRY CLUB

PROJECT ADDRESS

STREET CITY, ST 00000

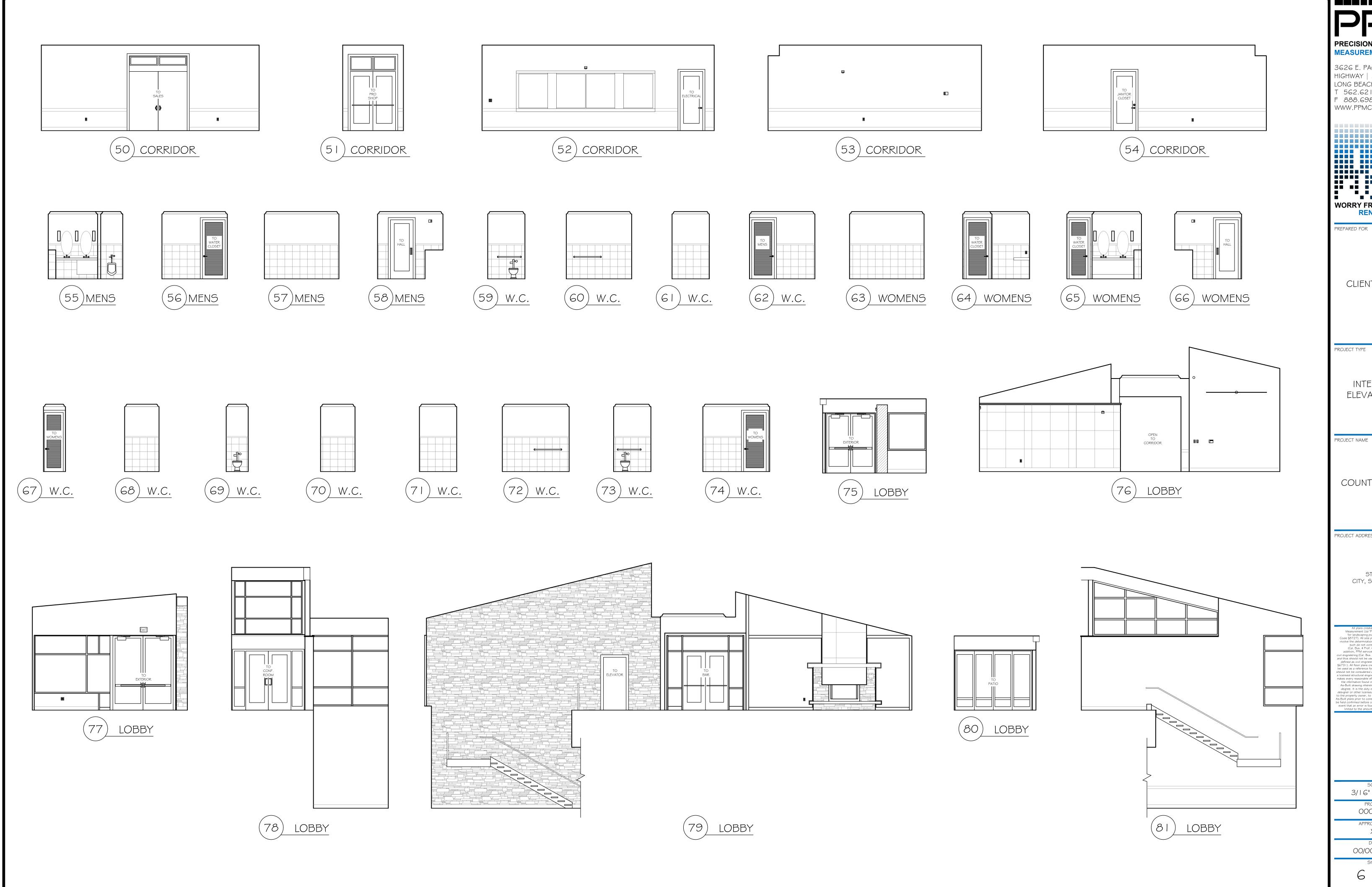
All plans created by Precision Property Measurement Ltd "PPM" are made exclusively for landscaping purposes (Cal. Bus. \$ Prof. Code §8727). All site plans created by PPM do not involve the determination of any property line, and as such do not constitute land surveying (Cal. Bus. \$ Prof. Code §86726-8727). In addition, PPM services and plans do not constitute civil engineering (Cal. Bus. \$ Prof. Code §96726-8727). In addition, PPM services and plans do not constitute civil engineering (Cal. Bus. \$ Prof. Code §96702-6704), and thus should not be used for any studies or activities defined as civil engineering (Cal. Bus. \$ Prof. Code §6731). All floor plans created by PPM are intended to be used as a reference for design and construction and should not be considered a substitute for the services of a licensed structural engineer or licensed architect. PPM makes every reasonable effort to ensure the accuracy of the information found in our plans. However, every As-Built drawing inherently contains errors to some degree. It is the duty of the architect, contractor, designer or other licensed professional, as a consultant to the property owner, to determine the suitability of the As-Built plans prior to construction. Measurements should be field confirmed before commencing construction, in the event that an error is found on a plan, PPM's liability is limited to the amount of the fee paid to PPM.

SCALE 3/16" = 1'-0" 0000_ZZ APPROVED BY XX

00/00/2023

DATE





PRECISION PROPERTY **MEASUREMENTS**

3626 E. PACIFIC COAST HIGHWAY | 2ND FLOOR LONG BEACH CA | 90804 T 562.621.9100 F 888.698.2966 WWW.PPMCO.NET



PREPARED FOR

CLIENT NAME

INTERIOR ELEVATIONS

COUNTRY CLUB

PROJECT ADDRESS

STREET CITY, ST 00000

SCALE 3/16" = 1'-0" PROJECT 0000_ZZ

APPROVED BY XX

00/00/2023



PRECISION PROPERTY **MEASUREMENTS**

3626 E. PACIFIC COAST HIGHWAY | 2ND FLOOR LONG BEACH CA | 90804 T 562.621.9100 F 888.698.2966 WWW.PPMCO.NET



PREPARED FOR

CLIENT NAME

INTERIOR ELEVATIONS

PROJECT NAME

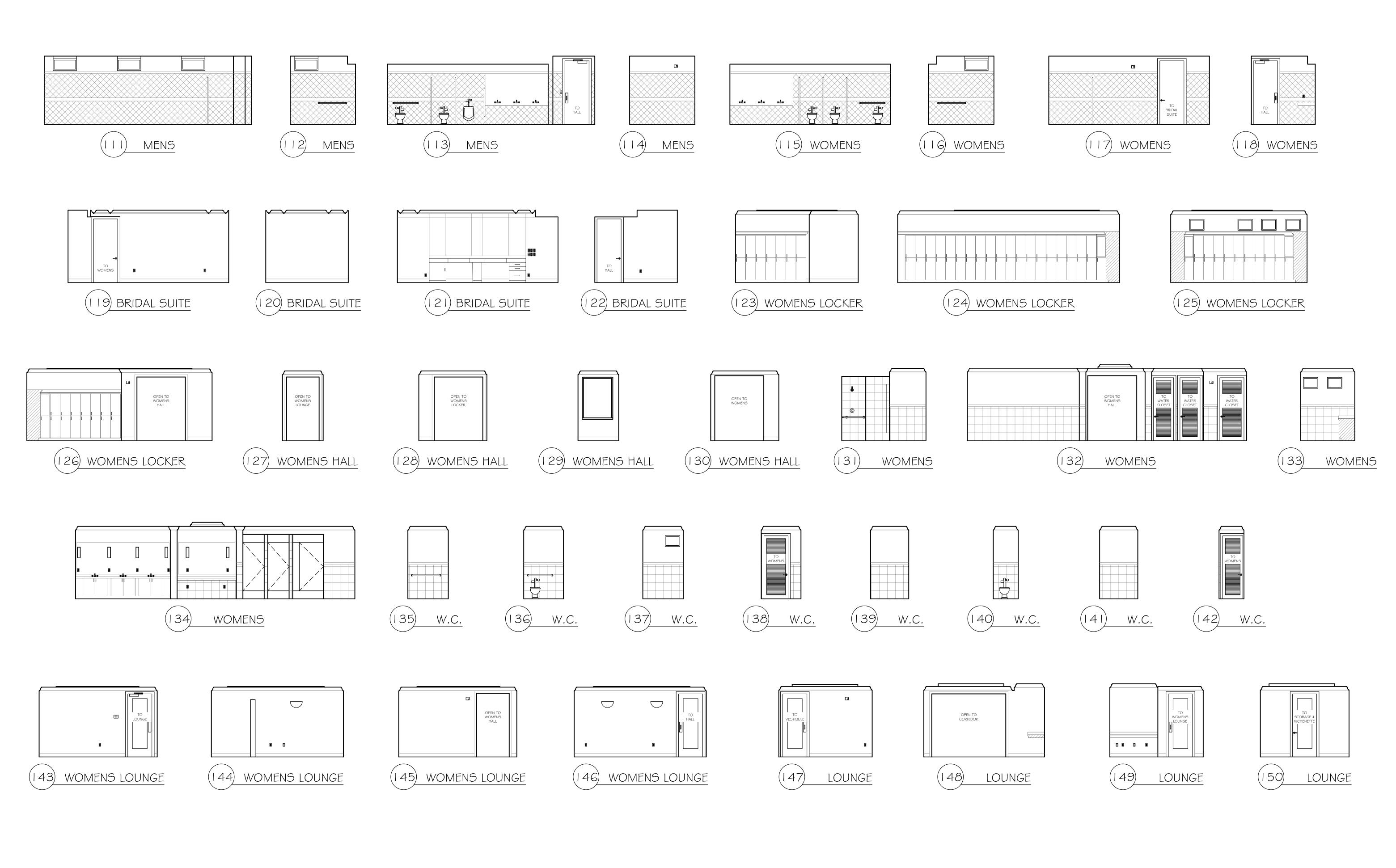
COUNTRY CLUB

STREET CITY, ST 00000

SCALE 3/16" = 1'-0" PROJECT 0000_ZZ

XX

00/00/2023



PM

PRECISION PROPERTY MEASUREMENTS

3626 E. PACIFIC COAST HIGHWAY | 2ND FLOOR LONG BEACH CA | 90804 T 562.621.9100 F 888.698.2966 WWW.PPMCO.NET

WORRY FREE RENOVATIONS

PREPARED FOR

CLIENT NAME

PROJECT TYPE

INTERIOR ELEVATIONS

PROJECT NAME

COUNTRY CLUB

PROJECT ADDRESS

STREET CITY, ST 00000

All plans created by Precision Property
Measurement Ltd "PPM" are made exclusively
for landscaping purposes (Gal. Bus. & Prof.
Code §8727). All site plans created by PPM do not
involve the determination of any property line, and as
such do not constitute land surveying
(Cal. Bus. & Prof. Code §§8726-8727). In
addition, PPM services and plans do not constitute
civil engineering (Cal. Bus. & Prof. Code §§6702-6704),
and thus should not be used for any studies or activities
defined as owil engineering (Cal. Bus. & Prof. Code
§6731). All floor plans created by PPM are intended to
be used as a reference for design and construction and
should not be considered a substitute for the services of
a licensed structural engineer or licensed architect. PPM
makes every reasonable effort to ensure the accuracy of
the information found in our plans. However, every
As-Bullt drawing inherently contains errors to some
degree. It is the duty of the architect, contractor,
designer or other licensed professional, as a consultant
to the property owner, to determine the suitability of the

SCALE
3/16" = 1'-0"

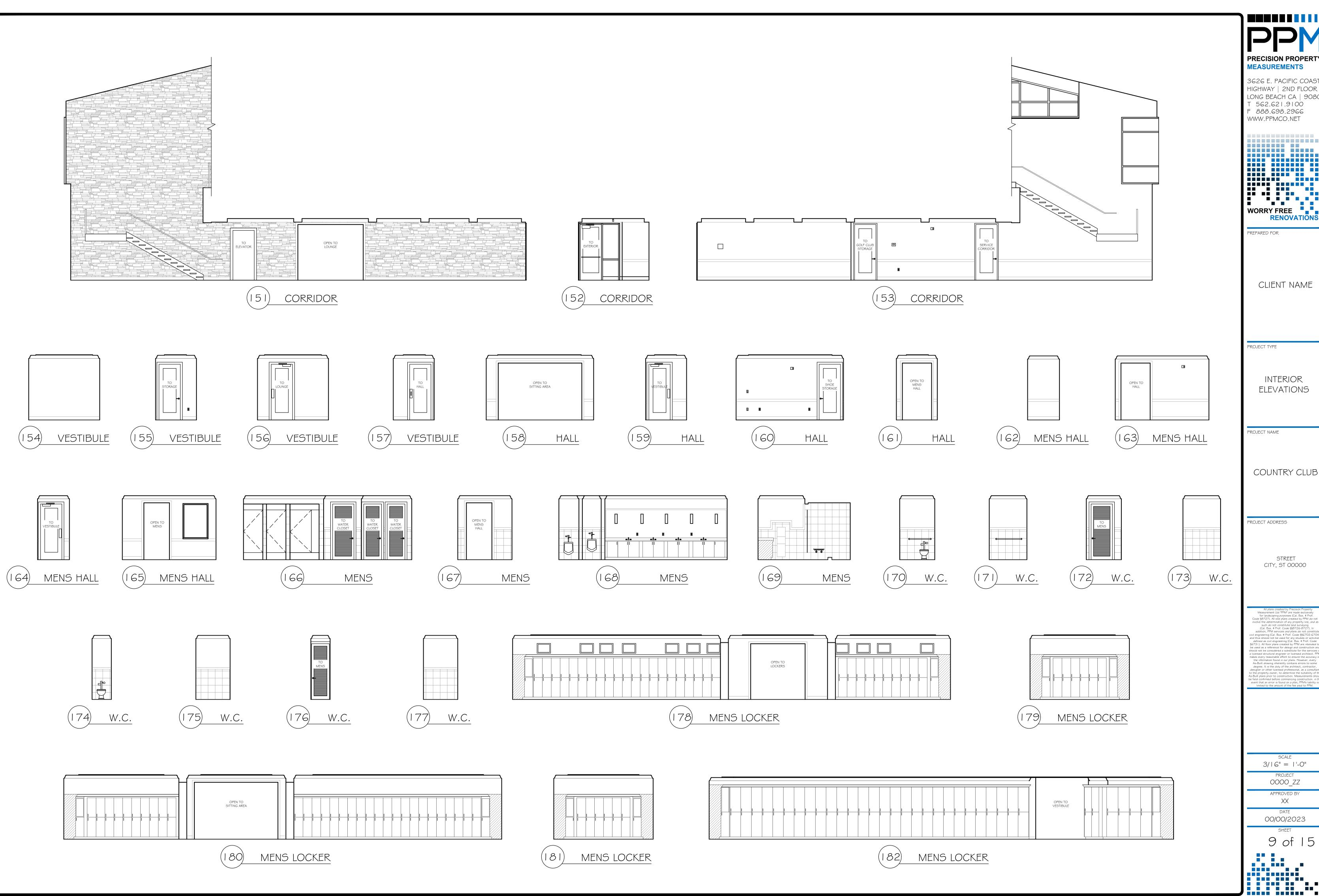
PROJECT

0000_ZZ

APPROVED BY
XX

DATE 00/00/2023

8 of 15



PRECISION PROPERTY **MEASUREMENTS**

3626 E. PACIFIC COAST HIGHWAY | 2ND FLOOR LONG BEACH CA | 90804 T 562.621.9100 F 888.698.2966 WWW.PPMCO.NET

WORRY FREE RENOVATIONS

PREPARED FOR

CLIENT NAME

INTERIOR

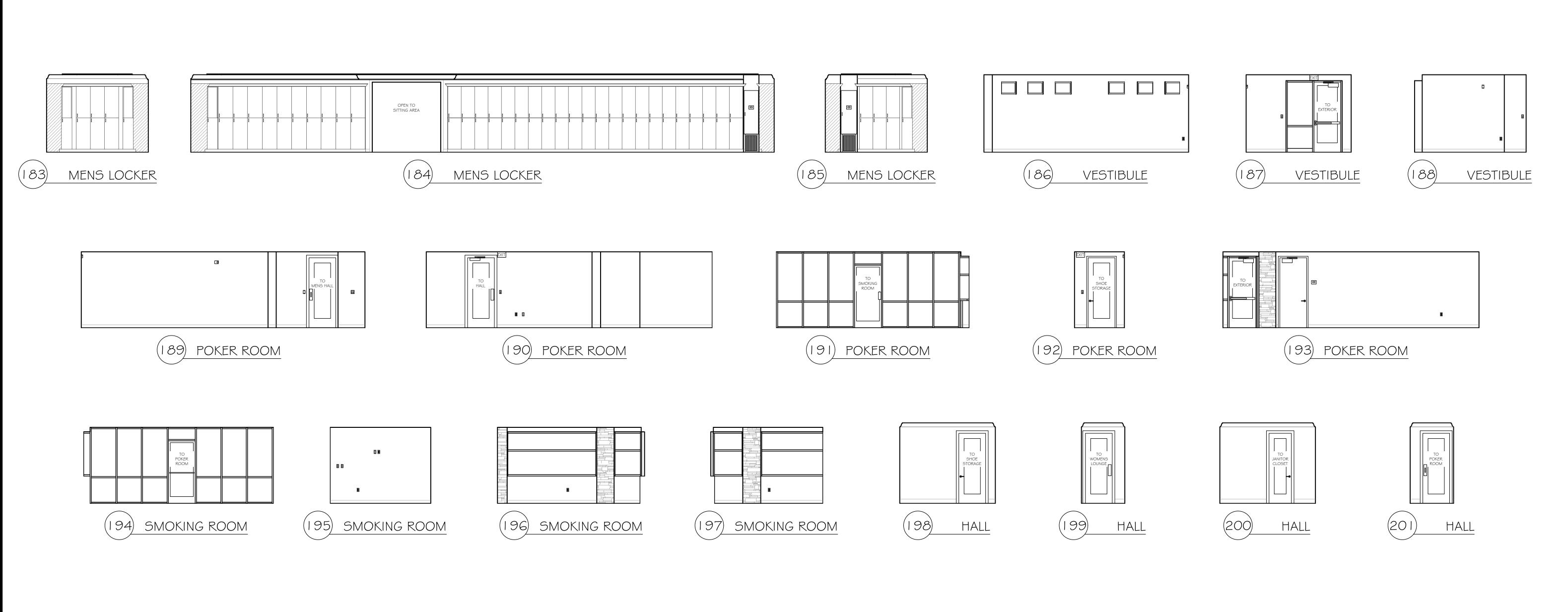
STREET CITY, ST 00000

SCALE 3/16" = 1'-0" 0000_ZZ

APPROVED BY XX DATE

00/00/2023

9 of 15





PRECISION PROPERTY MEASUREMENTS

3626 E. PACIFIC COAST HIGHWAY | 2ND FLOOR LONG BEACH CA | 90804 T 562.621.9100 F 888.698.2966 WWW.PPMCO.NET



PREPARED FOR

CLIENT NAME

PROJECT TYPE

INTERIOR ELEVATIONS

PROJECT NAME

COUNTRY CLUB

PROJECT ADDRESS

STREET CITY, ST 00000

All plans created by Precision Property
Measurement Ltd "PPM" are made exclusively
for landscaping purposes (Cal. Bus. 4 Prof.
Code \$6727). All site plans created by PPM do not
involve the determination of any property line, and as
such do not constitute land surveying
(Cal. Bus. 4 Prof. Code \$68726-8727). In
addition, PPM services and plans do not constitute
civil engineering (Cal. Bus. 4 Prof. Code \$6702-6704),
and thus should not be used for any studies or activities
defined as civil engineering (Cal. Bus. 4 Prof. Code
\$6731). All floor plans created by PPM are intended to
be used as a reference for design and construction and
should not be considered a substitute for the services of
a licensed structural engineer or licensed architect. PPM
makes every reasonable effort to ensure the accuracy of
the information found in our plans. However, every
As-Built drawing inherently contains errors to some
degree. It is the duty of the architect, contractor,
designer or other licensed professional, as a consultant
to the property owner, to determine the suitability of the
As-Built plans prior to construction. Measurements should
be field confirmed before commencing construction. In the
event that an error is found on a plan, PPM's liability is
limited to the amount of the fee paid to PPM.

SCALE

3/16" = 1'-0"

PROJECT

OOOO_ZZ

APPROVED BY

XX

date 00/00/2023

